

### PRODUCT/PROCESS CHANGE NOTIFICATION

PCN MMS-MIC/14/8747 Dated 14 Nov 2014

## STR9 products in LQFP 12x12 & 14x14 packages -Back-end site transfer from Amkor ATK (Korea) to Amkor ATP (Philippines)

#### Table 1. Change Implementation Schedule

Forecasted implementation date for	06-Mar-2015
change	
Forecasted availability date of samples	06-Feb-2015
for customer	
Forecasted date for STMicroelectronics	
change Qualification Plan results availability	06-Feb-2015
Estimated date of changed product first	06-Mar-2015
shipment	
1 <sup>·</sup>	

#### Table 2. Change Identification

Product Identification (Product Family/Commercial Product)	STR9 products in LQFP 12x12 & 14x14 packages
Type of change	Package assembly location change
Reason for change	Amkor ATK (Korea) line closure
Description of the change	Due to Amkor ATK (Korea) line closure, ST Microcontrollers Division has decided to transfer manufacturing sites of LQFP 12x12 & 14x14 packages for STR9 family products, from Amkor ATK (Korea) to Amkor ATP (Philippines).
Change Product Identification	see indicated below
Manufacturing Location(s)	

#### Table 3. List of Attachments

Customer Part numbers list	
Qualification Plan results	

Customer Acknowledgement of Receipt	PCN MMS-MIC/14/8747
Please sign and return to STMicroelectronics Sales Office	Dated 14 Nov 2014
Qualification Plan Denied	Name:
Qualification Plan Approved	Title:
	Company:
🗖 Change Denied	Date:
Change Approved	Signature:
Remark	

Name	Function
Colonna, Daniel	Marketing Manager
Buffa, Michel	Product Manager
Narche, Pascal	Q.A. Manager

### **DOCUMENT APPROVAL**



### STR9 products in LQFP 12x12 & 14x14 packages -Back-end site transfer from Amkor ATK (Korea) to Amkor ATP (Philippines)

### MMS - Microcontrollers Division (MCD)

Dear Customer,

Due to Amkor ATK (Korea) line closure, ST Microcontrollers Division has decided to transfer manufacturing sites of LQFP 12x12 & 14x14 packages for STR9 family products, from Amkor ATK (Korea) to Amkor ATP (Philippines).

#### What are the changes?


#### New Bill Of Material is described below:

Package		Current	New	
LQFP 12x12 &	Back end site	Amkor ATK (Korea)	Amkor ATP (Philippines)	
LQFP 14x14	Back ond she			
	Mold compound	Sumitomo G700L	Sumitomo G631HQ	
LQFP 14x14 only	Leadframe	High Density Lead Frame (HDLF)	Ultra high Density Lead Frame (UDLF) (*1)	

Chosen Bill Of Material is standard Bill Of Material, already running in high volumes for LQFP at Amkor ATP (Philippines).

(\*1) Gate mark on Ultra high Density Lead Frame on LQFP 14x14 package only:

An additional gate mark is visible on top of the package, in addition to pin 1 identification mark.



#### Why?

Due to Amkor ATK (Korea) site closure, ST Microcontrollers division moves LQFP 12x12 & 14x14 packages production from Amkor ATK (Korea) to Amkor ATP (Philippines).

#### When ?

The production on the new back-end site will start from :

Package	Samples availability /	Implementation /	
	Qual results date	First shipment date	
LQFP 12x12	Week 06 2015	Week 10 2015	
LQFP 14x14	Week 10 2015	Week 14 2015	

#### How will the change be qualified?

This change will be qualified using the standard STMicroelectronics Corporate Procedures for Quality and Reliability, in full compliancy with the JESD-47 international standard. You can find below Qualification Plan.

#### What is the impact of the change?

- Form: LQFP 12x12 package : no change

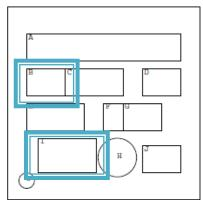
LQFP 14x14 package : Gate mark added

- Fit: no change
- Function: no change

#### How can the change be seen?

Traceability of the change is ensured by ST internal tools.

The marking instruction indicated on the products is changing from:



B : Assembly plant change from HP to 7B

I: Country Of Origin change from KOR to PHL

We remain available to discuss any concern that you may have regarding this Product Change Notification.

With our sincere regards.

Michel Buffa Microcontroller Division General Manager

Commercial Product	Package
STR910FAM32X6	LQFP 12X12
STR911FAM42X6	LQFP 12X12
STR911FAM44X6	LQFP 12X12
STR911FAM44X6T	LQFP 12X12
STR911FAM46X6	LQFP 12X12
STR911FAM47X6	LQFP 12X12
STR911FAM47X6T	LQFP 12X12
STR910FAW32X6	LQFP 14x14
STR911FAW42X6	LQFP 14x14
STR911FAW44X6	LQFP 14x14
STR911FAW44X6T	LQFP 14x14
STR911FAW46X6	LQFP 14x14
STR911FAW47X6	LQFP 14x14
STR912FAW32X6	LQFP 14x14
STR912FAW42X6	LQFP 14x14
STR912FAW44X6	LQFP 14x14
STR912FAW44X6T	LQFP 14x14
STR912FAW46X6	LQFP 14x14
STR912FAW46X6T	LQFP 14x14
STR912FAW47X6	LQFP 14x14
STR912FAW47X6T	LQFP 14x14

List of commercial products impacted



# **RERMCD 1418- QUALIFICATION PLAN**

### Qualification of :

### LQFP12x12 at Amkor Philippines for STR9 Stacked dice

Qualification Reference:	RERMCD1418
Issued on:	Nov 3, 2014
Assembly Plant:	AMKOR Philippines (ATP)
Assembly Line:	LQFP
Package / Process:	12x12 x1.4 (80Leads)
Device:	STR9
Lead termination:	Pure Sn
MSL:	MSL3



#### **Purpose**

Qualification of new assembly line for STR9- stacked dice in LQFP 12x12 package assembled at ATP (Philippines) with no change of the Bill Of Material.

#### **Test Vehicles :**

Package/ Assembly Line	Package	Device	Diffusion Process	Number of Lots
LQFP12*12	80L	STR9 Microcontroller - die 4P1	HCMOS8D- ST Rousset	1
		Memory Flash - die P4Q2	CMOST9X-ST Catania	

#### **Package Reliability Trials :**

Reliability Trial		Test Conditions	Pass Criteria	Unit per Lot	Qual Lot nb
PC + SAM	Pre Conditioning: Moisture Sensitivity Jedec Level 3 J-STD-020/ JESD22-A113	Bake (125°C / 24 hrs) Soak (30°C / 60% RH / 192 hrs) for level 3 Convection reflow: 3 passes with Jedec level 3	3 passes MSL3 No delamination	308	1 lot
AC (1)	Autoclave JESD22 A102	121°C, 100% RH, 2 Atm	96h	77	1 lot for monit.
TC (1)	Thermal Cycling JESD22 A104	-50°C, +150°C	1000Cy	77	1 lot for monit.
THS(1)	Temperature Humidity Storage JESD22 A110	85°C, 85% RH, no bias	1000h	77	1 lot for monit
HTSL(1)	High Temperature Storage Life JESD22 A103	150°C- no bias	1000h	77	1 lot for monit
Physical dimension (2)	Dimension measurement JESD 22B100/B108		CPK >1.33 PPK >1.67	10	1 lot
Solderability (2)	Lead solderability JESD 22B102		>95% lead coverage	45 leads	1 lot

(1) Tests performed after preconditioning

(2) Full construction analysis with focus on stacked dice to be done on 20 parts at ST Muar.



## **RERMCD 1419- QUALIFICATION PLAN**

## Qualification of :

### LQFP14x14 at Amkor Philippines for STR9 Stacked dice

Qualification Reference:	RERMCD1419
Issued on:	Nov 3, 2014
Assembly Plant:	AMKOR Philippines (ATP)
Assembly Line:	LQFP
Package / Process:	14x14 x1.4 (128Leads)
Device:	STR9
Lead termination:	pure Sn
MSL:	MSL3



#### **Purpose**

Qualification of new assembly line for STR9- stacked dice in LQFP 14x14 package assembled at ATP (Philippines).

### **Test Vehicles :**

Package/ Assembly Line	Package	Device	Diffusion Process	Num- ber of Lots
LQFP14*14	128L	STR912FAW46X6 Microcontroller- die 4P1 Memory Flash – die P4D2 STR911FAW44X6 Microcontroller- die 4P1 Memory Flash – die P2D1	HCMOS8D- ST Rousset CMOST9X- ST Catania HCMOS8D- ST Rousset CMOST9- ST Catania	2

#### **<u>Package Reliability Trials :</u>**

Reliability Trial		Test Conditions	Pass Criteria	Unit per Lot	Qual Lot nb
PC + SAM	Pre Conditioning: Moisture Sensi- tivity Jedec Level 3 J-STD-020/ JESD22-A113	Bake (125°C / 24 hrs) Soak (30°C / 60% RH / 192 hrs) for level 3 Convection reflow: 3 passes with Jedec level 3	3 passes MSL3 No delamination	333	3 lots
AC (1)	Autoclave JESD22 A102	121°C, 100% RH, 2 Atm	96h	77	3 lots
TC (1)	Thermal Cycling JESD22 A104	-50°C, +150°C	1000Cy	77	3 lots
THB(1)	Temperature Humidity Bias JESD22 A101	85°C, 85% RH, bias	1000h	25	3 lots
THS(1)	Temperature Humidity Storage JESD22 A110	85°C, 85% RH, no bias	1000h	77	3 lots
HTSL(1)	High Temperature Storage Life JESD22 A103	150°C- no bias	1000h	77	3 lots
ESD CDM	ESD Charge Device Model ANSI/ESDSTM5.3.1	min 250V	250V	3	1 lot
Physical dimension	Dimension measurement JESD 22B100/B108		CPK >1.33 PPK >1.67	10	1 lot
Solderability	Lead solderability JESD 22B102		>95% lead coverage	45 leads	1 lot

(1) Tests performed after preconditioning



Attachment : Reliability tests description

#### Package oriented tests/ Trials description

#### 1. Preconditioning

According to ST spec 0098044.

Preconditioning test sequence simulates storage and soldering of SMD (surface mount devices) before submitting them to the reliability tests. It aims to validate the moisture sensitivity level of the package, and prepare it to the stress of additional reliability tests, thus enabling a good modelization of the life of the packaged product.

Out-of-bag floor life storage and soldering are modeled by the following test sequence:

- Bake to completely remove moisture from the package;
- Moisture soak according to the package moisture level;
- IR reflow.

The aim is to check that the chip and plastic package withstand the stress due to report on card. Depending on their technology, packages may absorb moisture during their transportation and/or storage, moisture that is released during the soldering operation. At this step, the moisture absorbed is vaporized due to high temperature of solder report process. This phenomenon can create plastic swelling, "pop corn" effect, and cracks which eventually results in wire breakage, passivation cracks, and delamination.

#### 2. Autoclave (AC)

The device is stored in saturated steam, at fixed and controlled conditions of pressure and temperature.

Purpose: to investigate corrosion phenomena affecting die or package materials, related to chemical contamination and package hermeticity.

To point out critical water entry paths with consequent electrochemical and galvanic corrosion.

#### **3.** Temperature Cycling (TC)

The device is submitted to cycled temperature excursions, between a hot and a cold chamber in air atmosphere (thermal gradient typical 10 C/min).

Purpose: to investigate failure modes related to the thermo-mechanical stress induced by the different thermal expansion of the materials interacting in the die-package system.

Typical failure modes are linked to metal displacement, dielectric cracking, moulding compound delamination, wire-bonds failure, die-attach layer degradation.

#### 4. Temperature Humidity Bias (THB)

The device is biased in static configuration minimizing its internal power dissipation, and stored at controlled conditions of ambient temperature and relative humidity.

The Temperature Humidity Bias follows the same method than HAST at lower temperature.

Purpose: to investigate failure mechanisms activated in the die-package environment by electrical field and wet conditions.

Typical failure mechanisms are electro-chemical corrosion and surface effects related to the molding compound.



The package moisture resistance with electrical field applied is verified, both electrolytic and galvanic corrosion are put in evidence.

Conditions:

- ➤ Ta=85°C; R.H.=85%;
- > Power supply voltage less or equal to max operative voltage to not exceed Tj = 95 °C.

#### 5. Temperature Humidity Storage (THS)

The Temperature Humidity Storage is stored at controlled conditions of high temperature and relative humidity.

The Temperature Humidity Storage follows the same method than Unbiased HAST at lower temperature.

Purpose: to evaluate the reliability of non-hermetic packaged solid-state devices in humid environments. It is a highly accelerated test which employs temperature and humidity under non-condensing conditions to accelerate the penetration of moisture through the external protective material (encapsulant or seal) or along the interface between the external protective material and the metallic conductors which pass through it.

Bias is not applied in this test to ensure the failure mechanisms potentially overshadowed by bias can be uncovered (e.g. galvanic corrosion). This test is used to identify failure mechanisms internal to the package.

- Test conditions: 85°C / 85% RH.
- No power supply

#### 6. High Temperature Storage Life (HTSL)

The device is stored in unbiased condition at the max. temperature allowed by the package materials, sometimes higher than the max. operative temperature.

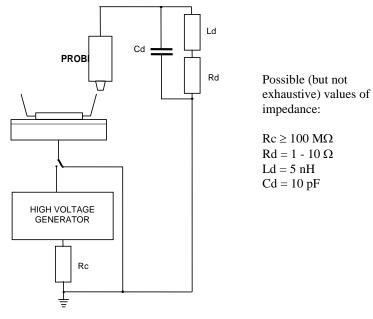
Purpose: to investigate the failure mechanisms activated by high temperature, typically wirebonds solder joint ageing, data retention faults, metal stress-voiding.

#### 7. ESD Charge Device Model (CDM)

This ESD failure model is associated with the device and package itself. The CDM is intended to simulate charging/discharging events that occur in production equipment and processes. The Field induced CDM equivalent circuit used to describe this phenomenon is illustrated in Figure 1.



MMS-MCD Assembly Q/A





#### Please Read Carefully:

Information in this document is provided solely in connection with ST products. STMicroelectronics NV and its subsidiaries("ST") reserve the right to make changes, corrections, modifications or improvements, to this document, and the products and services described herein at any time, without notice.

All ST products are sold pursuant to ST's terms and conditions of sale.

Purchasers are solely responsible for the choice, selection and use of the ST products and services described herein, and ST assumes no liability whatsoever relating to the choice, selection or use of the ST products and services described herein.

No license, express or implied, by estoppel or otherwise, to any intellectual property rights is granted under this document. If any part of this document refers to any third party products or services it shall not be deemed a license grant by ST for the use of such third party products or services, or any intellectual property contained therein or considered as a warranty covering the use in any manner whatsoever of such third party products or services or services or any intellectual property contained therein.

UNLESS OTHERWISE SET FORTH IN ST'S TERMS AND CONDITIONS OF SALE ST DISCLAIMS ANY EXPRESS OR IMPLIED WARRANTY WITH RESPECT TO THE USE AND/OR SALE OF ST PRODUCTS INCLUDING WITHOUT LIMITATION IMPLIED WARRANTIES OF MERCHANTABILITY, FITNESS FOR A PARTICULAR PURPOSE (AND THEIR EQUIVALENTS UNDER THE LAWS OF ANY JURISDICTION), OR INFRINGEMENT OF ANY PATENT, COPYRIGHT OR OTHER INTELLECTUAL PROPERTY RIGHT.

ST PRODUCTS ARE NOT DESIGNED OR AUTHORIZED FOR USE IN: (A) SAFETY CRITICAL APPLICATIONS SUCH AS LIFE SUPPORTING, ACTIVE IMPLANTED DEVICES OR SYSTEMS WITH PRODUCT FUNCTIONAL SAFETY REQUIREMENTS; (B) AERONAUTIC APPLICATIONS; (C) AUTOMOTIVE APPLICATIONS OR ENVIRONMENTS, AND/OR (D) AEROSPACE APPLICATIONS OR ENVIRONMENTS. WHERE ST PRODUCTS ARE NOT DESIGNED FOR SUCH USE, THE PURCHASER SHALL USE PRODUCTS AT PURCHASER'S SOLE RISK, EVEN IF ST HAS BEEN INFORMED IN WRITING OF SUCH USAGE, UNLESS A PRODUCT IS EXPRESSLY DESIGNATED BY ST AS BEING INTENDED FOR "AUTOMOTIVE, AUTOMOTIVE SAFETY OR MEDICAL" INDUSTRY DOMAINS ACCORDING TO ST PRODUCT DESIGN SPECIFICATIONS. PRODUCTS FORMALLY ESCC, QML OR JAN QUALIFIED ARE DEEMED SUITABLE FOR USE IN AEROSPACE BY THE CORRESPONDING GOVERNMENTAL AGENCY.

**RESTRICTIONS OF USE AND CONFIDENTIALITY OBLIGATIONS:** 

THIS DOCUMENT AND ITS ANNEXES CONTAIN ST PROPRIETARY AND CONFIDENTIAL INFORMATION. THE DISCLOSURE, DISTRIBUTION, PUBLICATION OF WHATSOEVER NATURE OR USE FOR ANY OTHER PURPOSE THAN PROVIDED IN THIS DOCUMENT OF ANY INFORMATION CONTAINED IN THIS DOCUMENT AND ITS ANNEXES IS SUBMITTED TO ST PRIOR EXPRESS AUTHORIZATION. ANY UNAUTHORIZED REVIEW, USE, DISCLOSURE OR DISTRIBUTION OF SUCH INFORMATION IS EXPRESSLY PROHIBITED.

Resale of ST products with provisions different from the statements and/or technical features set forth in this document shall immediately void any warranty granted by ST for the ST product or service described herein and shall not create or extend in any manner whatsoever, any liability of ST.

ST and the ST logo are trademarks or registered trademarks of ST in various countries.

Information in this document supersedes and replaces all information previously supplied.

The ST logo is a registered trademark of STMicroelectronics. All other names are the property of their respective owners

© 2014 STMicroelectronics - All rights reserved.

STMicroelectronics group of companies

Australia - Belgium - Brazil - Canada - China - Czech Republic - Finland - France - Germany - Hong Kong - India - Israel - Italy - Japan -Malaysia - Malta - Morocco - Philippines - Singapore - Spain - Sweden - Switzerland - United Kingdom - United States of America

www.st.com