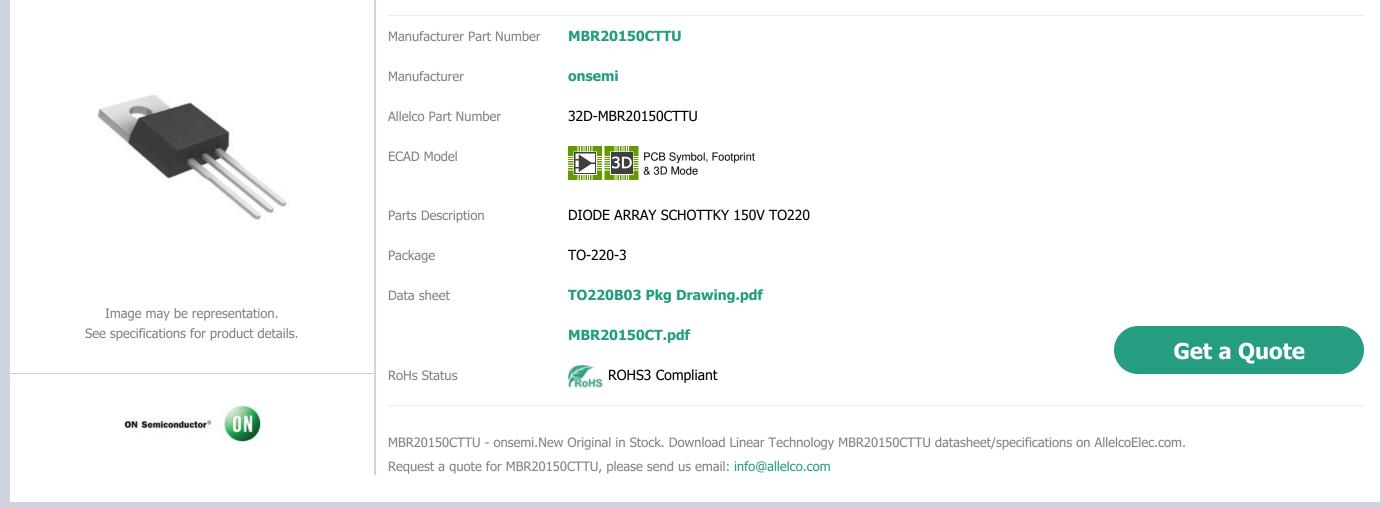


MBR20150CTTU



Specifications

MBR20150CTTU Tech Specifications MBR20150CTTU - onsemi technical specifications, attributes, parameters

Product Attribute	Attribute Value	Product Attribute	Attribute Value
Manufacturer	onsemi	Package	Tube
Voltage - Forward (Vf) (Max) @ If	750 mV @ 10 A	Operating Temperature - Junction	150°C (Max)
Voltage - DC Reverse (Vr) (Max)	150 V	Mounting Type	Through Hole
Technology	Schottky	Diode Configuration	1 Pair Common Cathode
Supplier Device Package	TO-220-3	Current - Reverse Leakage @ Vr	200 µA @ 150 V
Speed	Fast Recovery =< 500ns, > 200mA (Io)	Current - Average Rectified (Io) (per Diode)	10A
Series	-	Base Product Number	MBR20150

Parts with Similar Specifications

The three parts on the right have similar specifications to onsemi MBR20150CTTU

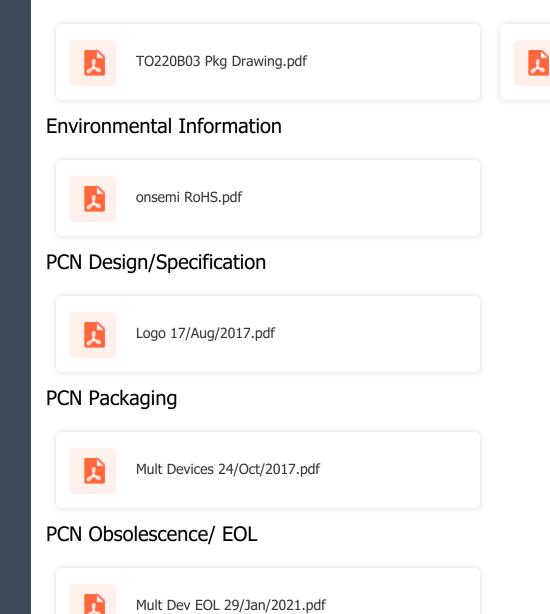
Product Attribute		DECIDES resicon mit		
Part Number	MBR20150CTTU	MBR20150CTF-E1	MBR20150CT	MBR20150CT
Manufacturer	onsemi	Diodes Incorporated	SMC Diode Solutions	Yangzhou Yangjie Electronic Technology Co.,Ltd
Technology	Schottky	Schottky	Schottky	Schottky
Voltage - Forward (Vf) (Max) @ If	750 mV @ 10 A	900 mV @ 10 A	900 mV @ 10 A	850 mV @ 10 A
Speed	Fast Recovery =< 500ns, > 200mA (Io)			
Supplier Device Package	TO-220-3	TO-220F-3	ТО-220АВ	ТО-220АВ
Operating Temperature - Junction	150°C (Max)	-55°C ~ 150°C	-55°C ~ 150°C	-55°C ~ 175°C
Voltage - DC Reverse (Vr) (Max)	150 V	150 V	150 V	150 V
Package	Tube	Tube	Tube	Tube
Base Product Number	MBR20150	-	MBR20150	-
Package / Case	TO-220-3	TO-220-3 Full Pack	TO-220-3	TO-220-3
Series	-	-	-	-
Diode Configuration	1 Pair Common Cathode			
Current - Reverse Leakage @ Vr	200 µA @ 150 V	50 μA @ 150 V	500 μA @ 150 V	100 μA @ 150 V
Current - Average Rectified (Io) (per Diode)	10A	10A	-	20A
Mounting Type	Through Hole	Through Hole	Through Hole	Through Hole

MBR20150CT.pdf

MBR20150CTTU Datasheet PDF

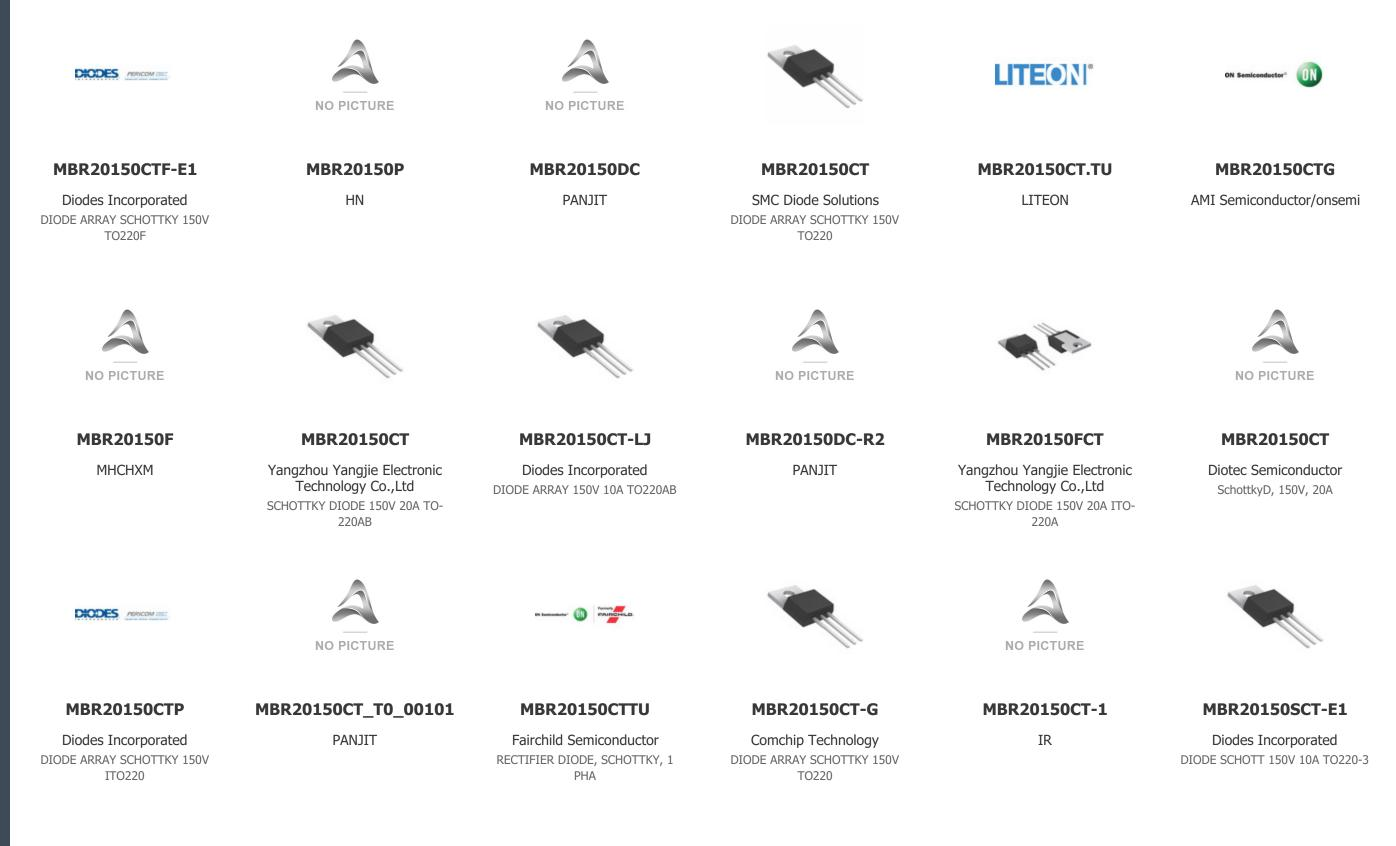
Download MBR20150CTTU pdf datasheets and onsemi documentation for MBR20150CTTU - onsemi.





Customers Also Interested in

Recommended Products



Shipment

Delivery Time

In-stock items can be shipped within 24 hours. Some parts will be arranged for delivery within 1-2 days from the date all items arrive at our warehouse. And Allelco ships order once a day at about 17:00, except Sunday. Once the goods are shipped, the estimated delivery time depends on the shipping methods and Delivery destination. The table below shows are the logistic time for some common countries.

Delivery Cost

> Use your express account for shipment if you have one.

> Use our account for the shipment. Refer to the table below for the approximate charges.

(Different time frame / countries / package size has different price.)

Delivery Method

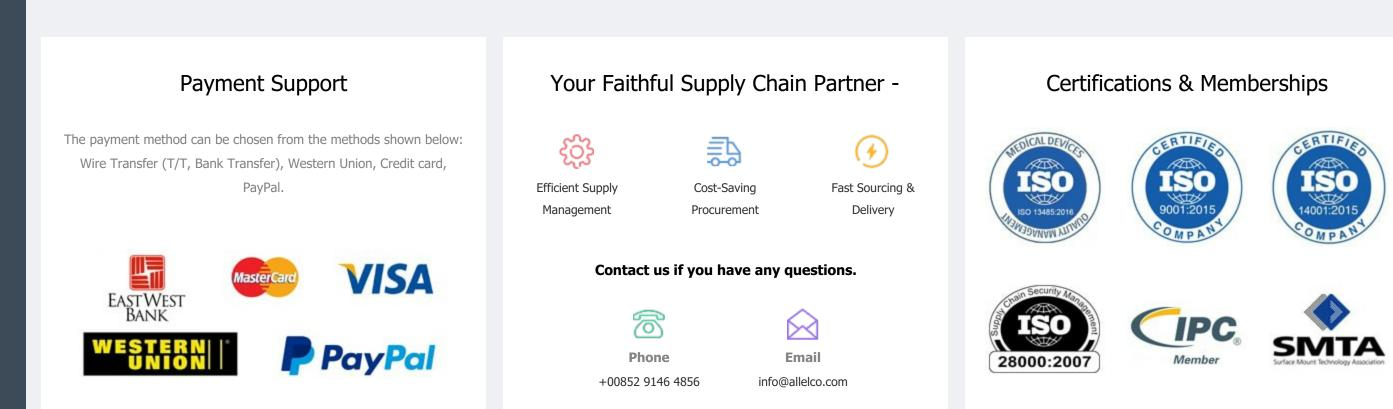
> Global Common Shipment by DHL / UPS / FedEx / TNT / EMS / SF we support.

> Others more shipping ways, please get in touch with your customer manager.

Common Countries Logistic Time Reference				
Region	Country	Logistic Time(Day)		
America	United States	5		
America	Brazil	7		
	Germany	5		
Europe	United Kingdom	4		
	Italy	5		
Oceania	Australia	6		
Oceania	New Zealand	7		
Acia	India	6		
Asia	Japan	7		
Middle East	Israel	6		

DHL & FedEx Shipment Charges Reference			
Shipment charges(KG)	Reference DHL(USD\$)		
0.00kg-1.00kg	USD\$60.00		
1.00kg-2.00kg	USD\$70.00		
2.00kg-3.00kg	USD\$80.00		

Note: The above table is for reference only. There may have some data bias for the uncontrollable factors. Contact us if you have any questions.



View More



Copyright © 2012-2023 AllelcoElec.com. All rights reserved.

Contact us

Address: Flat/Rm C 13/F Harvard Commercial Building 105-111 Thomson Road, Wan Chai, Hong Kong Phone: +00852 9146 4856 Fax: +00852 3010 8510 Email: info@Allelco.com