**FOWEREX** 

**Get a Quote** 



# **CM100TU-12F**

CM100TU-12F Manufacturer Part Number

Manufacturer Powerex, Inc.

32D-CM100TU-12F Allelco Part Number

Request Free CAD Models

IGBT MOD 600V 100A 350W Parts Description

CM100TU-12F.pdf Data sheet

CM100TU-12F - Powerex Inc..New Original in Stock. Download Linear Technology CM100TU-12F datasheet/specifications on AllelcoElec.com.

Request a quote for CM100TU-12F, please send us email: info@allelco.com

Module

# **Specifications**

ECAD Model

Package

CM100TU-12F Tech Specifications

CM100TU-12F - Powerex Inc. technical specifications, attributes, parameters

Product Attribute	Attribute Value	Product Attribute	Attribute Value
Manufacturer	Powerex, Inc.	NTC Thermistor	No
Voltage - Collector Emitter Breakdown (Max)	600 V	Mounting Type	Chassis Mount
Vce(on) (Max) @ Vge, Ic	2.2V @ 15V, 100A	Input Capacitance (Cies) @ Vce	27 nF @ 10 V
Supplier Device Package	Module	Input	Standard
Series	IGBTMOD™	IGBT Type	-
Power - Max	350 W	Current - Collector Cutoff (Max)	1 mA
Package / Case	Module	Current - Collector (Ic) (Max)	100 A
Package	Bulk	Configuration	Three Phase Inverter
Operating Temperature	-40°C ~ 150°C (TJ)		

### **Parts with Similar Specifications**

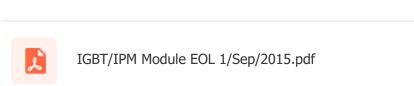
The three parts on the right have similar specifications to Powerex Inc. CM100TU-12F

The three parts on the right have similar specifications to Powerex Inc. CM10010-12F				
Product Attribute	NO PICTURE	<b>#OWEREX</b>	<b>CWEREX</b>	<b>#OWEREX</b>
Part Number	CM100TU-12F	CM100TX-24S1	CM100TJ-24F	CM100TX-24T
Manufacturer	Powerex Inc.	Powerex Inc.	Powerex Inc.	Powerex Inc.
Series	$IGBTMOD^{TM}$	-	IGBTMOD™	Т
Supplier Device Package	Module	Module	Module	Module
IGBT Type	-	-	Trench	-
Current - Collector Cutoff (Max)	1 mA	1 mA	1 mA	1 mA
Mounting Type	Chassis Mount	-	Chassis Mount	Chassis Mount
Voltage - Collector Emitter Breakdown (Max)	600 V	1200 V	1200 V	1200 V
Current - Collector (Ic) (Max)	100 A	100 A	100 A	100 A
Configuration	Three Phase Inverter	Three Level Inverter	Three Phase Inverter	Three Phase Inverter
Package / Case	Module	Module	Module	Module
Vce(on) (Max) @ Vge, Ic	2.2V @ 15V, 100A	2.25V @ 15V, 100A	2.4V @ 15V, 100A	1.95V @ 15V, 100A
Input Capacitance (Cies) @ Vce	27 nF @ 10 V	10 nF @ 10 V	39 nF @ 10 V	20.5 nF @ 10 V
Operating Temperature	-40°C ~ 150°C (TJ)	-40°C ~ 150°C (TJ)	-40°C ~ 150°C	-40°C ~ 150°C
Package	Bulk	Tray	Bulk	Bulk
NTC Thermistor	No	Yes	No	Yes
Input	Standard	Standard	Three Phase Bridge Rectifier	Three Phase Bridge Rectifier
Power - Max	350 W	625 W	390 W	565 W

# **CM100TU-12F Datasheet PDF**

Download CM100TU-12F pdf datasheets and Powerex Inc. documentation for CM100TU-12F - Powerex Inc..

PCN Obsolescence/ EOL



# **Customers Also Interested in**

# **Recommended Products**

<b>#OWEREX</b>	<b>#OWEREX</b>	<b>#OWEREX</b>	<b>#OWEREX</b>	<b>#OWEREX</b>	NO PICTURE
CM100TX-24S1	CM100TJ-24F	CM100TX-24T	CM100TX-24S	CM100TU-24F	CM100TJ-12F
Powerex Inc. IGBT MOD 1200V 100A 625W	Powerex Inc. IGBT MOD 1200V 100A 390W	Powerex Inc. IGBT MOD 1200V 100A 565W	Powerex Inc. IGBT MOD 1200V 100A 750W	Powerex Inc. IGBT MOD 1200V 100A 500W	MITSUBIS  IGBT Module











**CM100TX-34SA** MITSUBISHI

**IGBT Module** 

**CM100US-12F** MITSUBISHI

**CM100TL-12NF** 

Powerex Inc. IGBT MOD 1200V 100A 650W

CM100TU-24H

**CM100TL-24NF** Powerex Inc.

IGBT MOD 1200V 100A 620W

CM100TF-28H Powerex Inc. IGBT MOD 1400V 100A 780W





IGBT Module



Powerex Inc.

IGBT MOD 600V 100A 540W



CM100TJA-24FA

**MITSUBISHI** IGBT Module

**NO PICTURE** 

CM100TF-HB

IGBT Module

NO PICTURE

NO PICTURE

MIT

CM100TF-24H

Powerex Inc. IGBT MOD 1200V 100A 780W CM100US-12H

**MITSUBISHI** IGBT Module

**MITSUBISHI** 

IGBT Module

CM100TU-24E

Powerex Inc. IGBT MOD 600V 100A 400W

CM100TU-12H

### **Shipment**

### **Delivery Time**

In-stock items can be shipped within 24 hours. Some parts will be arranged for delivery within 1-2 days from the date all items arrive at our warehouse. And Allelco ships order once a day at about 17:00, except Sunday. Once the goods are shipped, the estimated delivery time depends on the shipping methods and Delivery destination. The table below shows are the logistic time for some common countries.

#### **Delivery Cost**

- > Use your express account for shipment if you have one.
- > Use our account for the shipment. Refer to the table below for the approximate charges.

(Different time frame / countries / package size has different price.)

#### **Delivery Method**

- > Global Common Shipment by DHL / UPS / FedEx / TNT / EMS / SF we support.
- > Others more shipping ways, please get in touch with your customer manager.

Common Countries Logistic Time Reference			
Region	Country	Logistic Time(Day)	
America	United States	5	
	Brazil	7	
Europe	Germany	5	
	United Kingdom	4	
	Italy	5	
Oceania	Australia	6	
	New Zealand	7	
Asia	India	6	
	Japan	7	
Middle East	Israel	6	

DHL & FedEx Shipment Charges Reference		
Shipment charges(KG)	Reference DHL(USD\$)	
0.00kg-1.00kg	USD\$60.00	
1.00kg-2.00kg	USD\$70.00	
2.00kg-3.00kg	USD\$80.00	

Note: The above table is for reference only. There may have some data bias for the uncontrollable factors. Contact us if you have any questions.

# Payment Support

The payment method can be chosen from the methods shown below: Wire Transfer (T/T, Bank Transfer), Western Union, Credit card, PayPal.











# Your Faithful Supply Chain Partner -

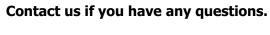


Management



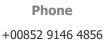






Procurement







# Certifications & Memberships













View More



Copyright © 2012-2023 AllelcoElec.com. All rights reserved.

Contact us Address: Flat/Rm C 13/F Harvard Commercial Building 105-111 Thomson Road, Wan Chai, Hong Kong

**Phone:** +00852 9146 4856 Fax: +00852 3010 8510

Email: info@Allelco.com